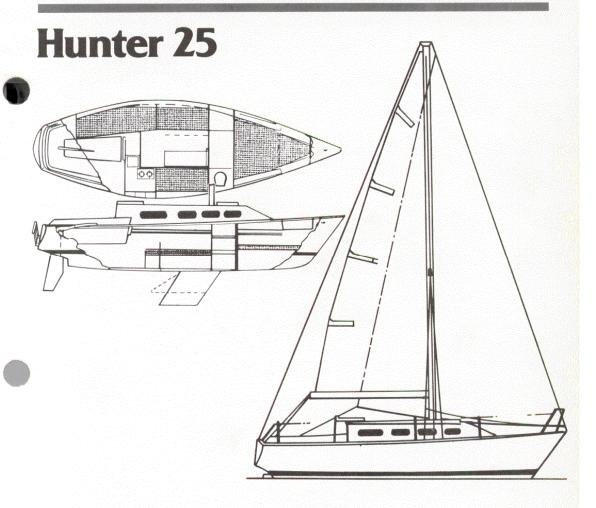
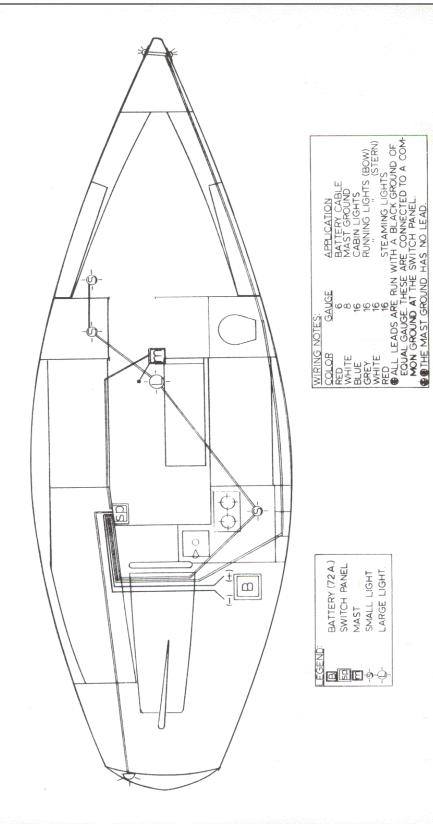
The below pages	contain drawings fo	or the Cherubini H	lunter 25 and 27-	· From the Hunter	Owner's Manual



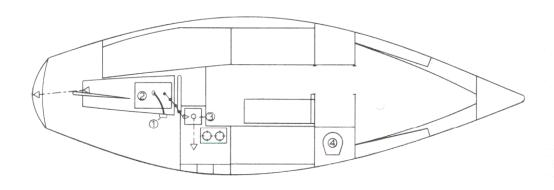
SPECIFI	CAT	NOL	IS:
---------	-----	-----	-----

of Fourth 110140.				
E (Mainsail foot)		8'0"	2.40 m.	
J (Foretriangle base)		10'6"	3.15 m.	
P (Mainsail luff)	2	4'91/2"	7.54 m.	
I (Foretriangle ht.)		30'0"		
L.O.A.		25'0"		
L.W.L.		20'2"	6.15 m.	
Beam		8'0"	2.40 m.	
Sail area	256	256 sq. ft.		
Displacement	4,4	4,400 lbs.		
Ballast	Shoal 2,0	000 lbs.	908.00	
	Deep 1,8	800 lbs.	817.20 kg.	
Draft	Shoal	2'11"	.88 m.	
	Deep	3'11"	1.18 m.	
Mast height		28'8"	8.70 m.	
from waterline		34'1"	10.32 m.	

Hunter 25 WIRING DIAGRAM (DC)



Hunter 25 PLUMBING DIAGRAM



LEGEND:
① WATER FILL PLATE (UNDER STBD COCKPIT SEAT)
② 15 GAL. WATER BAG
③ GALLEY
④ MANSFIELD SANI-POTTI (PORTABLE)

SYMBOLS:

----- 5/8" WHITE REINF, HOSE

----- 1-1/2" SHIELDFLEX (GRN)

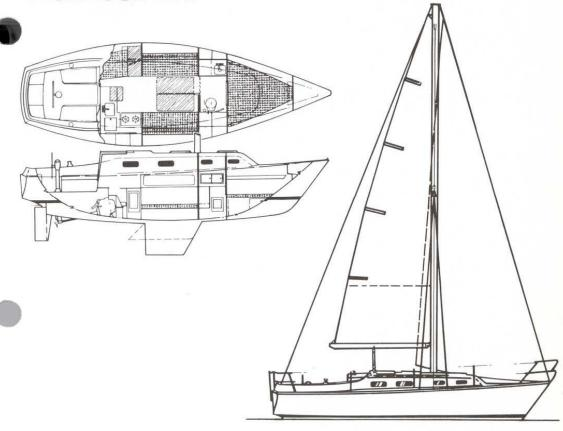
1-1/2" SHIELDVAC

W/HOSE CUFFS

THRU-HULL (PLASTIC) - SIZE TO MATCH ATTACHED HOSE

2000					

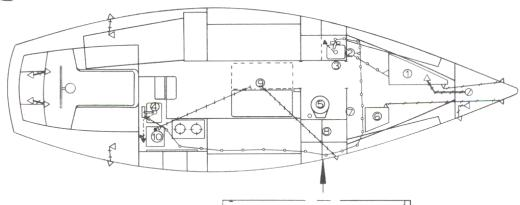
Hunter 27

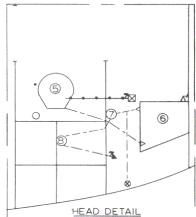


SPECIFICATIONS:

E (Mainsail foot)	9'1	l" 2.85 m.
J (Foretriangle base)	11'	3" 3.37 m.
P (Mainsail luff)	32'4	i" 9.86 m.
I (Foretriangle base)	37'8	3" 11.48 m.
L.O.A.	27'	2" 8.20 m.
L.W.L.	22'0	o" 6.70 m.
Beam	9':	3" 2.77 m.
Sail area	360.2 sq. f	t. 33.56 sq. m.
Displacement	7,000 lb	s. 3,175.20 kg.
Ballast	Shoal 3,200 lb	s. 1,452.8 kg.
	Deep 3,000 lb	s. 1,362.0 kg.
Draft	Shoal 3':	.97 m.
	Deep 4':	3" 1.27 m.
Mast height	36'3	3" 11.05 m.
from waterline	40'1	l" 12.47 m.
Headroom	6'	" 1.85 m.

Hunter 27 PLUMBING DIAGRAM





SUBSYSTEMS: FRESH WATER WASTE DISPOSAL DRAINS

- LEGEND:

 ① FRESH WATER TANK

 ② WATER PUMP

 ③ VANITY

 ④ GALLEY

 ⑤ MANSFIELD HEAD

 ⑥ HOLDING TANK

- O Nº 10 WHALE GUSHER (HAND PUMP)
 O 1-1/2" VENTED LOOP (BRONZE)
 O BILGE PUMP
 O ICE BOX

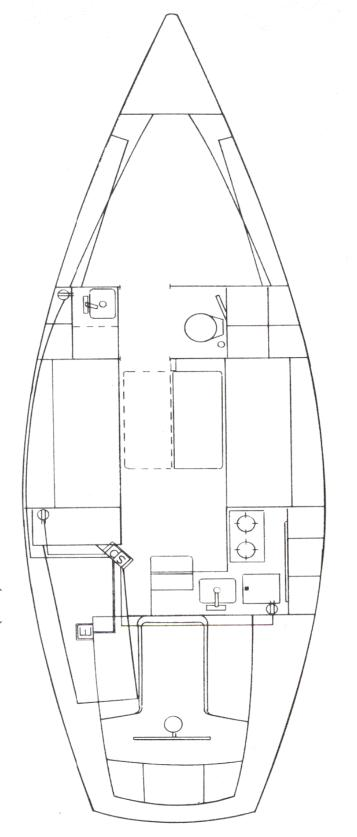
- HOSES & FITTINGS:

 → → → 5/8" WHITE REINF, HOSE

 + → → 5/8" BLACK HOSE (HEAD)

- 3/4" SHIELDVAC (W/CUFFS) 1-1/2" SHIELDVAC (W/CUFFS) 1-1/4" SHIELDFLEX (GREEN)
- 1-1/2" SHIELDFLEX (GREEN)
- \triangle THRU HULL (PLASTIC) THRU HULL (BRONZE)
- DECK PLATE (WATER)
- 8
- DECK PLATE (WASTE)
 DECK PLATE (WASTE)
 SALT WATER PICKUP
 GATE VALVE \boxtimes

Hunter 27 WIRING DIAGRAM (AC)



ELECTRICAL DECK PLATE SWITCH PANEL

EGEND B B B

10/3 MARINE POWER CABLE (AC SUPPLY)
14/3 MARINE POWER CABLE (TO OUTLETS)

Hunter 27 WIRING DIAGRAM (DC)

