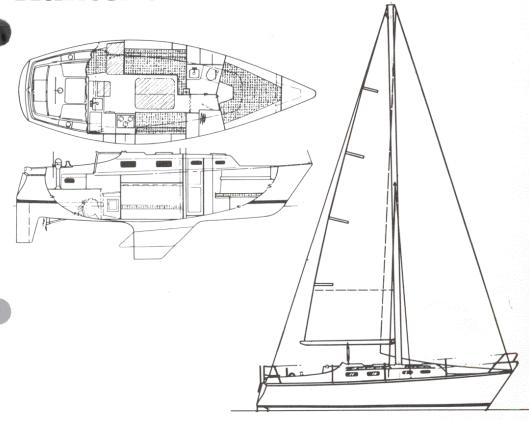
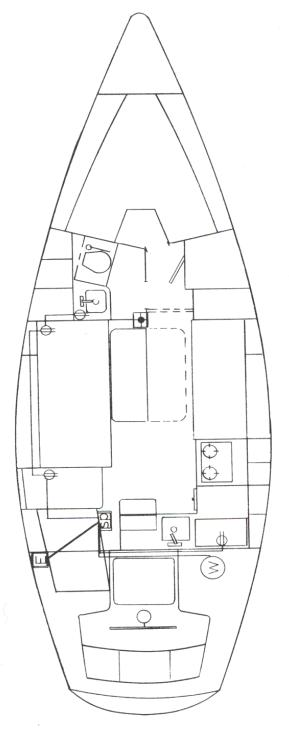
Drawings on Below Pages for Cherubini Hunter 30 and 33 From the Original Hunter Owner's M	anual



SPECI	TIC A	TTO	MIC.
SPELL	FIL	\ 1 1\ /	14.7

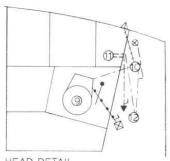
of Leaf Carretion		
E (Mainsail foot)	10'9''	3.28 m.
J (Foretriangle base)	12'10"	3.91 m.
P (Mainsail luff)	37'0''	11.28 m.
I (Foretriangle ht.)	42'0"	17.80 m.
L.O.A.	29'111/2"	9.09 m.
L.W.L.	25'9"	7.83 m.
Beam	10'1 1/2 "	3.04 m.
Sail area	473.1 sq. ft.	43.95 sq. m.
Displacement	9,700 lbs.	4,399.9 kg.
Ballast	Shoal 4,000 lbs.	1,816.00 kg.
	Deep 4,000 lbs.	1,816.00 kg.
Draft	Shaft 4'0"	1.20 m.
	Deep 5'3"	1.50 m.
Mast height	40'6''	12.34 m.
from waterline	47'0"	14.33 m.
Headroom	6'4"	1.90 m.

Hunter 30 WIRING DIAGRAM (AC)



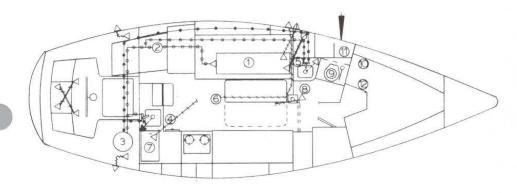
110V OUTLET
10/3 MARINE POWER CABLE
(AC SUPPLY)
14/3 MARINE POWER CABLE
(TO OUTLETS/WATER HEATER) ELECTRICAL DECK PLATE WATER HEATER SWITCH PANEL

PLUMBING DIAGRAM



HEAD DETAIL

3/4" BLK. HOSE

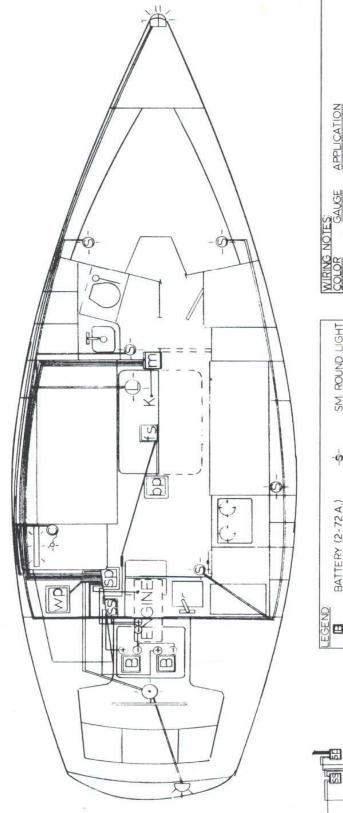


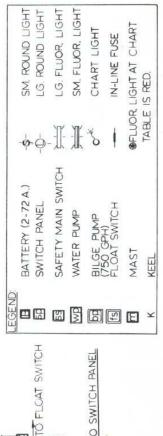
LEGEND:	HOSES 8	FITTINGS:
WATER TANK	0 0 0	5/8" WH. HOSE (COLD WATER)
WATER PUMP	• • •	5/8" WH, HOSE (HOT WATER)
3 WATER HEATER	****	3/4" SHIELDVAC (W/CUFFS)
@ GALLEY		1-1/2" SHIELDVAC (W/CUFFS)
S VANITY		1-1/4" SHIELDFLEX (GREEN)
6 BILGE PUMP (ELEC.)		1-1/2" SHIELDFLEX (GREEN)
O ICEBOX	Δ	THRU HULL (PLASTIC)
8 SHOWER	A	THRU HULL (BRONZE)
9 HEAD	0	DECK PLATE (WATER)
O HOLDING BAG	⊗	DECK PLATE (WASTE)
1-1/2" VENTED LOOP (BRONZE)	\boxtimes	SALT WATER PICKUP
WASTE PUMP (MANUAL)	Δ	WATER & WASTE VENTS
	7	GATE VALVE

SUBSYSTEMS: FRESH WATER WASTE DISPOSAL DRAINS

Hunter 30 WIRING DIAGRAM (DC)

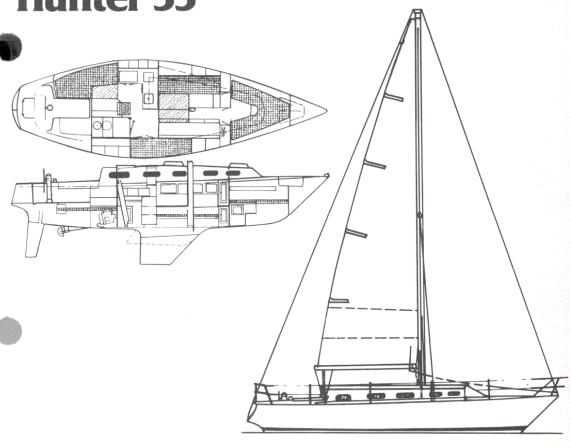






DC SUPPLY TO SWITCH PANEL

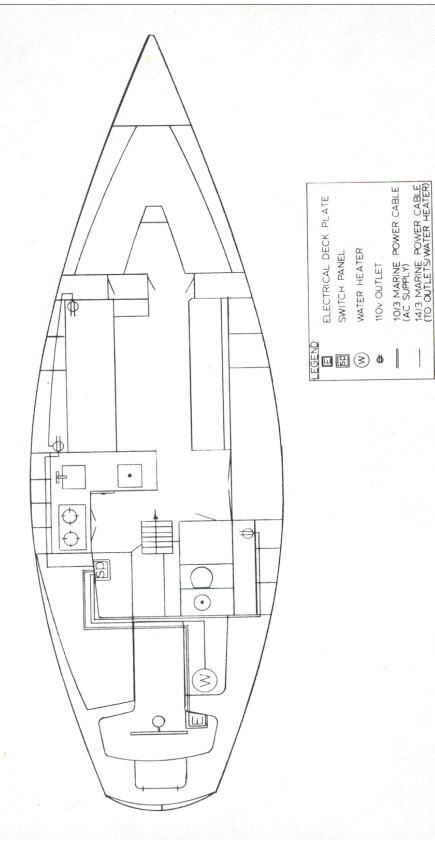
APPLICATION
BATTERY CABLE/SAFETY MAIN SW.
MAST GROUND
OC SUPPLY TO SWITCH PANEL
WATER PLMP
CABIN LIGHTS
RUNNING LIGHTS
(BOW)
(STERN/COMPASS) GREEN 16 STEAMING LIGHTS
RED 16 ANCHOR LIGHTS
TAN 16 BILGE PUMP
TAN 16 BILGE PUMP
TAN 16 BILGE FLOAT SWITCH
TAN 16 BILGE FLOAT SWITCH
ALL LEADS (EXCEPT FLOAT SWITCH AND MAST GRD) ARE
RUN WITH BLACK GROUND OF EQUAL GAUGE. THESE
RANEL WHICH IS GROUNDED TO THE ENGINE WITH A
10 GAUGE BLACK WIRE. SAUGE 4 ω 5 **ν ω δ φ** ε WIRING NOTES:
COLOR
RED
WHITE
RED
RED
RED
RED
WHITE



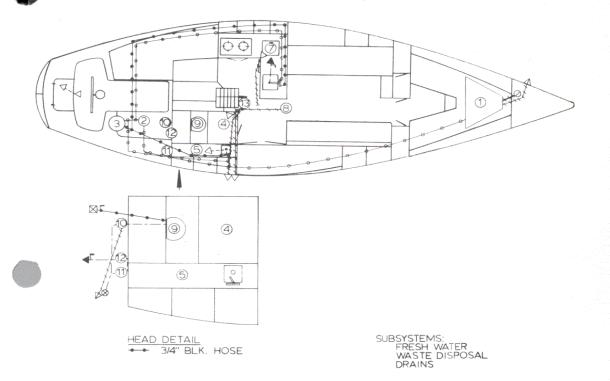
SPECIFICATIONS:

OI DOMACARIATION		
E (Mainsail foot)	10'9"	3.82 m.
J (Foretriangle base)	14'0''	4.40 m.
P (Mainsail luff)	37'1"	11.23 m.
I (Foretriangle ht.)	42'6"	12.95 m.
L.O.A.	32'8"	9.90 m.
L.W.L.	27'1"	8.23 m.
Beam	10'11/2"	41.10 m.
Sail area	496.7 sq. ft.	46.97 sq. m.
Displacement	10,600 lbs.	4,808.16 kg.
Ballast	Shoal 4,300 lbs.	1,952.20 kg.
	Deep 4,100 lbs.	1,862.40 kg.
Draft	Shoal 4'0"	1.20 m.
	Deep 5'3"	1.576 m.
Mast height	41'0''	12.50 m.
from waterline	47'3"	13.78 m.
Headroom	6'4"	1.90 m.

Hunter 33 WIRING DIAGRAM (AC)



PLUMBING DIAGRAM



-			
LEGEND: HOSES & FITTINGS:			FITTINGS:
1	WATER TANK	• • • •	5/8" WH. HOSE (COLD WATER)
2	WATER PUMP	• • • •	5/8" WH. HOSE (HOT WATER)
3	WATER HEATER	***	3/4" SHIELDVAC (W/CUFFS)
4	SHOWER	Marine Control	1-1/2" SHIELDVAC (W/CUFFS)
5	VANITY		1-1/4" SHIELDFLEX (GREEN)
6	GALLEY		1-1/2" SHIELDFLEX (GREEN)
0	ICEBOX	Δ	THRU HULL (PLASTIC)
8	BILGE PUMP (ELEC.)		THRU HULL (BRONZE)
9	HEAD	0	DECK PLATE (WATER)
0	HOLDING BAG	⊗	DECK PLATE (WASTE)
0	WASTE PUMP (MANUAL)	\boxtimes	SALT WATER PICKUP
0	1-1/2" VENTED LOOP (BRONZE)	Δ	WATER & WASTE VENTS
(3	BILGE PUMP/SHOWER	7	GATE VALVE

